The Ultimate Guide on How To Play Pool For Beginners: Master the Art of Billiards!

Are you a beginner looking to dip your toes into the exciting world of pool? Well, you've come to the right place! In this comprehensive guide, we will take you through everything you need to know to get started and master the art of billiards. From understanding the basics to learning advanced techniques, we've got you covered!


Understanding the Basics: The Rules of Pool

Before diving into the game, it's essential to familiarize yourself with the fundamental rules of pool. Understanding how the balls are arranged, how to break, and the mechanics of the game is crucial for becoming a skilled player. So, let's start with the basics:

- 1. Rack 'em up: Learn the proper way to set up the balls on the table for a fair game.
- 2. Sinking the Eight Ball: Discover the rules and strategies for winning the game by sinking the elusive eight ball.
- 3. **Shot Selection:** Master the art of choosing the right shot at the right time to maximize your chances of success.
- 4. **Breaking:** Uncover the secrets behind a powerful and controlled break shot, setting the stage for a successful game.
- 5. **Safety Shots:** Learn how to play strategically by executing defensive shots to gain an advantage over your opponent.

Developing Proper Technique and Form

Now that you have a solid understanding of the rules, it's time to focus on developing the right technique and form. Remember, pool is not just about hitting the balls randomly; it's an intricate balance of precision and strategy. Here's what you need to concentrate on:



How to Play Pool for Beginners: A Beginner's Guide to Learning Rules and Strategies to Win (From the Basics to Advanced Strategies)

by Urijah Faber(Kindle Edition)

🚖 🚖 🚖 🚖 4.6 out of 5		
Language	: English	
File size	: 7965 KB	
Text-to-Speech	: Enabled	
Screen Reader	: Supported	
Enhanced typesetting : Enabled		
Print length	: 68 pages	



- 1. **Stance:** Find out how to position your body for stability and accuracy in every shot you take.
- 2. **Cue Grip:** Master different cue grips and understand how they affect your stroke and ball control.
- 3. **Cue Alignment:** Learn about aiming techniques and how to align your cue stick with a target ball.
- 4. **Stroke Technique:** Discover how to execute a smooth and consistent stroke for accurate shots.

Mastering Advanced Techniques

Once you have grasped the basics and honed your skills, it's time to take your game to the next level. The world of pool offers various advanced techniques that can significantly enhance your gameplay. Here are a few to explore:

- 1. **English:** Understand the concept of applying English, also known as side spin, to manipulate the path of the cue ball.
- 2. Bank Shots: Learn how to use the cushions to your advantage by executing bank shots.
- 3. **Jump Shots:** Explore the art of elevating your cue to jump the cue ball over obstructing balls.
- 4. **Combination Shots:** Master the strategy of hitting one ball into another to pocket both and gain an advantage.
- 5. **Position Play:** Uncover the secrets of planning multiple shots in advance to gain favorable positioning for the next.

Troubleshooting Common Mistakes

As a beginner, it's natural to make certain mistakes while playing pool. However, identifying and rectifying these mistakes is crucial for improvement. Here are some common errors and how to overcome them:


- 1. **Overhitting or Underhitting:** Understand the delicate balance between power and finesse to avoid these common mistakes.
- 2. Inconsistent Aim: Discover practical tips to improve your aim and have more successful shots.
- 3. Lack of Patience: Learn how patience and strategic thinking can significantly impact your gameplay.

Practicing and Improving Your Skills

Pool is undoubtedly a game of skill, and the more you practice, the better you become. Here are some tips on how to enhance your skills and take your game to new heights:

- 1. **Solo Drills:** Engage in solo practice sessions with specific drills that focus on different aspects of the game.
- 2. **Playing with Others:** Join local leagues or play with friends to gain valuable experience and challenge yourself.
- 3. Varied Table Conditions: Play on different types of tables to adapt your skills to varying conditions.

Now that you've gone through this comprehensive guide, you are well-equipped to embark on your journey to becoming a skilled pool player. Remember, practice is key, and patience is essential. So, grab your cue, find a pool hall, and dive into the fascinating world of billiards. Whether you're playing casually with friends or aspiring to compete professionally, the joy and thrill of the game are bound to keep you engaged for years to come!



How to Play Pool for Beginners: A Beginner's Guide to Learning Rules and Strategies to Win (From the Basics to Advanced Strategies)

by Urijah Faber(Kindle Edition)

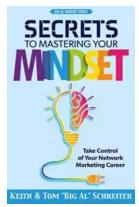
🛨 🚖 🛨 🔹 4.6 c	out of 5
Language	: English
File size	: 7965 KB
Text-to-Speech	: Enabled
Screen Reader	: Supported
Enhanced typesetting	: Enabled
Print length	: 68 pages



pool has become increasingly popular over the years, in fact it's one of those games that we all have played at some time.


If you are looking for a new hobby to enjoy in your spare time or for a good way to bond with your kids or maybe you look up to compete in pro arenas, either way this book is your complete step by step guide to this fascinating sport. You will learn how to catch the cue properly, how to shoot, tactics, shots like a pro and most importantly how to leave all your friends surprised with your new skills.

They say that shooting a good game of pool is the sign of a gentlemen, and that shooting too good a game of pool is the sign of a misspent youth. Well, with the instructions here, your friends may question how you spent your youth.



Take Control Of Your Network Marketing Career

Are you tired of working long hours to build someone else's dream? Do you dream of escaping the monotonous 9-to-5 job and achieving financial freedom? ...



The Enigmatic Talent of Rype Jen Selk: A Musical Journey Like No Other

When it comes to musical prodigies, there are few that can match the enigmatic talent of Rype Jen Selk. With a musical journey that spans across genres and ignites a...



Unveiling the Rich History and Poetry of Shiraz in Iranian Studies 10

When it comes to the cultural heritage of Iran, few cities can rival the richness and significance of Shiraz. Known as the City of Love and Poetry, Shiraz has...



How Impatience Can Be Painful In French And English

: In today's fast-paced world, impatience has become an ever-present aspect of our lives. We are constantly seeking instant gratification, wanting things to happen quickly...



Sewing For Sissy Maids - Unleashing Your Creative Side

Are you ready to dive into the enchanting world of sewing for sissy maids? Whether you want to create your own beautiful sissy maid outfits or indulge in...



GST Compensation to States: Ensuring Fiscal Stability during the Pandemic

In the wake of the COVID-19 pandemic, governments around the world have been grappling with the economic fallout, trying to find ways to stabilize their economies and...



Learn How to Play Blackjack: A Comprehensive Guide for Beginners

Blackjack, also known as twenty-one, is one of the most popular card games in both brick-and-mortar and online casinos. This thrilling game of skill and luck has been...



Complete Guide Through Belgium And Holland Or Kingdoms Of The United

Welcome, travel enthusiasts, to a complete guide through Belgium and Holland - the enchanting Kingdoms of the United! This picturesque region offers a delightful...