
# Complete Step By Step Manual For Beginners And Seniors To Set Up And

Setting up and managing technology can often be a daunting task, especially for beginners and seniors who may be less familiar with the latest devices and software. However, with the right guidance and a comprehensive step-by-step manual, anyone can successfully navigate the world of technology and enhance their digital experience.

### The Importance of Technology in Today's World

In today's digital age, technology has become an integral part of our daily lives. It has revolutionized the way we communicate, work, learn, and entertain ourselves. From smartphones and tablets to smart homes and wearable devices, technology offers endless possibilities and conveniences.

For beginners and seniors, embracing technology can bring numerous benefits. It enables them to stay connected with loved ones through video calls and social media, access valuable information through the internet, manage finances online, and even pursue hobbies and interests with digital tools.



MACBOOK PRO 2021 USER GUIDE: A Complete Step By Step Manual for Beginners and Seniors to Set up and Effectively Use the New M1 Pro and M1 Max MacBook Pro with macOS Monterey Tips and

**Tricks** by Course Hero(Kindle Edition)

★★★★ 5 out of 5

Language : English

File size : 1506 KB

Text-to-Speech : Enabled

Enhanced typesetting: Enabled

Print length : 82 pages
Lending : Enabled
Screen Reader : Supported



### **Choosing the Right Device**

The first step in setting up technology is selecting the right device. For beginners and seniors, it is essential to choose a device that is user-friendly and suits their specific needs.

For those new to the digital realm, a tablet or a smartphone with a larger display can be easier to use compared to a laptop or desktop computer. These devices typically have a more intuitive interface and require fewer technical skills.

Seniors may also benefit from devices specifically designed for their age group, such as smartphones with larger buttons or tablets with simplified interfaces.

Many technology companies now offer senior-friendly devices that cater to their unique needs.

### **Setting Up the Device**

Once the device is selected, it's time to set it up. This involves tasks such as charging the battery, connecting to a Wi-Fi network, and creating a user account.

For beginners, step-by-step instructions should be provided to ensure a smooth setup process. Seniors may require additional assistance, and it can be helpful to involve a family member, friend, or even a technology professional who specializes in seniors' technology.

During the setup process, it is crucial to explain and demonstrate the device's basic features, such as navigating the home screen, accessing apps, adjusting settings, and connecting to the internet. This will help beginners and seniors gain confidence and familiarize themselves with their new device.

### **Exploring Essential Apps and Services**

Once the device is set up, it's time to explore the wide range of apps and services available. Beginners and seniors should focus on essential apps that can simplify their lives and enhance their digital experience.

Some key apps and services to consider include:

- Email: Setting up an email account allows users to send and receive messages, stay in touch with friends and family, and receive important notifications.
- Web Browsing: Installing a web browser app enables users to search the internet for information, access news, read articles, and browse websites.
- Social Media: Social media platforms like Facebook, Instagram, and Twitter help users connect with friends, share updates, and stay informed about recent events.
- Navigation: Apps such as Google Maps can be incredibly helpful for seniors to navigate their way around new places by providing step-by-step directions and even public transportation options.
- Health and Fitness: Numerous apps are available to monitor health and track fitness goals, offering features like heart rate monitoring, workout plans, and nutrition tracking.

Exploring these essential apps will allow beginners and seniors to harness the full potential of their device and tailor it to their specific interests and needs.

### **Staying Safe Online**

As beginners and seniors venture into the world of technology, it is crucial to emphasize the importance of online safety and security. They should be aware of potential online threats and take necessary precautions to protect themselves.

Some fundamental tips for staying safe online include:

- Strong and Unique Passwords: Encourage the use of strong, unique passwords for each online account to prevent unauthorized access.
- Updating Software: Regularly update the device's software to ensure it has the latest security patches and bug fixes.
- Recognizing Phishing Attempts: Teach beginners and seniors how to identify phishing emails, suspicious websites, and fraudulent messages.
- Privacy Settings: Help them understand and adjust privacy settings on various apps and websites to control their personal information.
- Antivirus Protection: Installing reputable antivirus software can provide an additional layer of protection against malware and other threats.

By following these safety measures, beginners and seniors can confidently navigate the online world and protect their personal information.

### **Ongoing Support and Learning Resources**

Learning how to set up and use technology is an ongoing process. It's essential to provide beginners and seniors with the necessary support and learning resources to continue their digital journey.

Some ways to offer ongoing support include:


- Online Tutorials: Many websites and YouTube channels provide step-bystep tutorials for beginners, covering various devices and software.
- Help Centers and Forums: Technology companies often maintain help centers and online forums where users can find answers to common questions and seek assistance.
- Technology Classes: Local community centers, libraries, and senior centers may offer technology classes tailored specifically for beginners and seniors.
- Family and Friends: Encourage friends and family members to provide ongoing support and act as a resource whenever assistance is needed.

By having access to ongoing support and learning resources, beginners and seniors can continue to grow their knowledge and make the most of their technology.

Setting up and managing technology doesn't have to be overwhelming for beginners and seniors. With a complete step-by-step manual, they can confidently embrace technology and explore its endless possibilities.

By choosing the right device, setting it up properly, and exploring essential apps, beginners and seniors can enhance their digital experience and stay connected with the world around them. Additionally, prioritizing online safety and providing ongoing support will ensure a smooth and enjoyable journey throughout their technological endeavors.

MACBOOK PRO 2021 USER GUIDE: A Complete Step By Step Manual for Beginners and Seniors to Set up and Effectively Use the New M1 Pro and M1



### Max MacBook Pro with macOS Monterey Tips and

**Tricks** by Course Hero(Kindle Edition)

 $\uparrow \uparrow \uparrow \uparrow \uparrow \uparrow \uparrow \downarrow 5$  out of 5

Language : English
File size : 1506 KB
Text-to-Speech : Enabled
Enhanced typesetting : Enabled
Print length : 82 pages
Lending : Enabled
Screen Reader : Supported



More powerful Apple silicon processors, the M1 Pro and M1 Max are included in the 2021 MacBook Pro's M1 Pro and M1 Max variants. The new MacBook Pros are available in 14.2-inch or 16.2-inch sizes. This year's MacBook Pros are, in a nutshell, the greatest ones yet!

The 1080p webcam is hidden in a notch at the top of the display, which is surrounded by thin 3.5mm frames on the sides and top. Using ProMotion technology, the displays' refresh rates may be adjusted from 24 to 120 Hz. P3 Wide, which displays genuine colors, and True Tone, which adjusts the screen's white balance to match the ambient illumination, are two more display technologies worth mentioning.

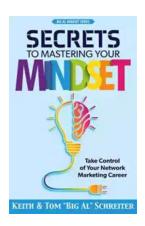
To learn more about these features and how to effectively use them, Click the BUY NOW icon to get this guide as it cover areas such as:

- 1. Features Of The 14- And 16-Inch Macbook Pro Models
- 2. Magic Keyboard
- 3. Tips For Configuring Your Macbook Pro
- 4. Configuring Your Macbook Pro

- 5. Unlock Your Mac With Apple Watch
- 6. Transfer Data From Another Computer Or Device To Your Mac
- 7. Data May Be Transferred From A Mac To A Pc
- 8. Transfer Data From A Computer/Pc
- Import Data From A Time Machine Backup Or A Storage Device Of Your Choice
- 10. Make A Backup And Restore Your Mac
- 11. Activate Icloud Features On Your Mac
- 12. Enable/Disable Icloud Services
- 13. Set A Time Limit For Yourself On Your Mac Using Screen Time
- 14. On A Mac, You May Set Up A Child's Screen Time
- 15. Copy And Paste From Your Mac Between Your Devices
- 16. Handoff On Mac Lets You Continue Where You Leftover
- 17. Activate Or Deactivate Handoff
- 18. Use The Continuity Camera To Add Photographs And Scans On A Mac
- 19. Use Continuity Sketch And Continuity Markup
- 20. Use Airdrop On Your Mac To Transfer Files
- 21. Manage Airdrop Using Control Center
- 22. Communication By Phone Call Or Sms On Your Mac
- 23. Apple Pay May Be Used On Your Mac
- 24. Activate Apple Pay


- 25. How To Connect A Credit Card To Your Iphone For Use With Apple Pay
- 26. How To Use Your Apple Watch To Make A Payment With Apple Pay
- 27. Configure Focus On Your Mac
- 28. Changing The Focus
- 29. Select The Alerts/Notifications You Want To Receive
- 30. Automatically Activate Or Deactivate A Focus
- 31. Share The Status Of Your Focus
- 32. Make Sure Focus Is Up To Date On All Your Apple Devices
- 33. Get More Information About A Picture On Your Mac With Visual Lookup
- 34. Use Live Text In Photos On Mac To Interact With Text In A Picture
- 35. Explore Gallery Shortcuts On Your Mac
- 36. Add A Gallery Shortcut To Your List Of Favorites
- 37. Look Through The Gallery
- 38. App Window Management On The Mac
- 39. Rearrange And Combine The Windows Of Different Apps
- 40. App Windows May Be Maximized Or Minimized
- 41. App Windows May Be Quickly Switched Between
- 42. Utilize Full-Screen For Applications On Mac
- 43. Run Applications Side-By-Side/Split View On A Mac
- 44. Dictate Messages And Documents On A Mac
- 45. Set The Dictation Mode To "On"

- 46. Text Dictated
- 47. Set A Keyboard Shortcut For Dictation
- 48. Disable Dictation On The Keyboard
- 49. Make Phone Calls On A Mac By Using Facetime
- 50. Use Facetime To Make A Call
- 51. Make A Facetime Call With A Group Of People
- 52. Utilize Facetime Links On Your Mac To Join A Call
- 53. Put An End To A Phone Conversation
- 54. Configure Family Sharing



### **Take Control Of Your Network Marketing Career**

Are you tired of working long hours to build someone else's dream? Do you dream of escaping the monotonous 9-to-5 job and achieving financial freedom? ...



## The Enigmatic Talent of Rype Jen Selk: A Musical Journey Like No Other

When it comes to musical prodigies, there are few that can match the enigmatic talent of Rype Jen Selk. With a musical journey that spans across genres and ignites a...




## **Unveiling the Rich History and Poetry of Shiraz** in Iranian Studies 10

When it comes to the cultural heritage of Iran, few cities can rival the richness and significance of Shiraz. Known as the City of Love and Poetry, Shiraz has...



## How Impatience Can Be Painful In French And English

: In today's fast-paced world, impatience has become an ever-present aspect of our lives. We are constantly seeking instant gratification, wanting things to happen quickly...



## Sewing For Sissy Maids - Unleashing Your Creative Side

Are you ready to dive into the enchanting world of sewing for sissy maids? Whether you want to create your own beautiful sissy maid outfits or indulge in...



## GST Compensation to States: Ensuring Fiscal Stability during the Pandemic

In the wake of the COVID-19 pandemic, governments around the world have been grappling with the economic fallout, trying to find ways to stabilize their economies and...



## Learn How to Play Blackjack: A Comprehensive Guide for Beginners

Blackjack, also known as twenty-one, is one of the most popular card games in both brick-and-mortar and online casinos. This thrilling game of skill and luck has been...



## Complete Guide Through Belgium And Holland Or Kingdoms Of The United

Welcome, travel enthusiasts, to a complete guide through Belgium and Holland - the enchanting Kingdoms of the United! This picturesque region offers a delightful...